







General Description

The Empath mixer combines the vision of Grandmaster Flash and Rane technology. Compact size, exceptional performance and advanced features set the Empath mixer apart. The Empath is the most able 3-channel, 10" format mixer available. The name implies understanding, awareness and sensitivity to the needs of DJs. The top plate is durable LexanTM, available in **4 versions**:

- Rotary Empath
- · Original Blue
- · Black on Black
- Grandmaster Flash Gold Signature Edition

All four versions have the same operating features. The Empath meets the requirements of all DJ genres: trance · downtempo · techno · breakbeat · hip-hop · scratch · house · drum & bass · live music · freestyle · reggae · hardcore · chill out...



Features Important to DJs

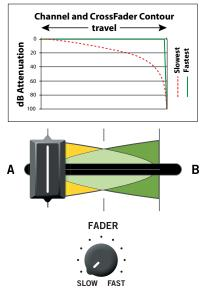
- Universal internal power supply. When traveling, finding power supply adapters is difficult. The Empath accepts 100 to 240 VAC, 50/60 Hz power, for use anywhere in the world without adapters.
- Auto-Gain prevents performance-wrecking swings in program level when changing sources. The music is never too soft or clipped.
- FlexFX[™] is a post-fader external stereo effects loop with individual Dry/Wet pan controls for Inputs 1, 2, 3 and the Mic.
- Penny & Giles[™] faders are simply the best money can buy. Smooth, accurate and reliable mixing is made possible by employing the most respected name in audio faders.
- Two kinds of fader caps are provided for different mixing preferences: soft rubber caps for smooth mixing, and hard plastic caps for fast mixing.
- Flash-Cue allows the DJ to rapidly select Crossfader A-Cuesum or Crossfader B-Cue-sum with the flick of a switch, normally slow or complicated on other mixers.
- Multiple Outputs. Nothing is more frustrating than arriving at a club and finding their jacks don't match. Systems may have XLR, TRS or RCA connectors. The Empath provides all 3.
- Low and High headphone tone controls allow the DJ to match their mixer to their headphones.
- Both ¼" and 3.5mm headphone jacks are simultaneously usable. More headphones are compatible with the Empath.
- Two assignable CD triggers work with any CD player with fader start ability.
- Accelerated-Slope[™], full-cut, 3-band tone controls are the most flexible and highest quality available.
- Crossfader assign switches allow any Input Channel to be mixed on the A-side, B-side or Post Crossfader.
- Level meters view Stereo Cue, Stereo Master Mix, Split Cue or Main Output signals.

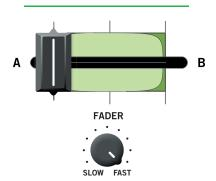
Parameter	Specification	Conditions/Comments
Phono Inputs:	3 Stereo Unbalanced	RCA jacks
Response	RIAA	±1 dB
Input Impedance	47.5 kΩ, 200 pF	1 kHz
Gain	36 dB	1 kHz
Line Inputs:	3 Stereo Unbalanced	RCA jacks
Input Impedance	3.4k Ω minimum	1 kHz
Gain	-12 to +12 dB	1 kHz
Tone controls (EQ)	3-band, Accelerated-Slope™	Full cut, see graph
Auxiliary Input:	1 Stereo Unbalanced	RCA jacks
Input Impedance	10k Ω	1 kHz
Gain	Off to +10 dB	1 kHz
FlexFx Return:	Stereo Unbalanced	¼" TRS jacks
Input Impedance	10k Ω	1 kHz
Gain	Off to +6 dB	1 kHz
Mic Input:	Active balanced	¼" TRS jack
Input Impedance	1022 Ω	511 Ω each leg to ground, 1 kHz
Gain	Off to +50 dB	1 kHz
Frequency Response	20 to 20 kHz	+0, -3 dB, Max gain
CMRR	>40 dB	1 kHz, Max gain
S/N	76 dB	Re +4 dBu, BW 20 to 20 kHz, gain 50 dB
Tone Control	2-band, ±12 dB	See graph
Main Output/Booth Output:	Stereo Balanced	XLR jacks, ¼" TRS jacks
Maximum Output	+24 dBu	
Output Impedance	100 Ω balanced each leg	
Gain	Off to +6 dB	
Frequency Response	20 Hz to 30 kHz	+0, -3 dB
THD+N	0.05%	Re +4 dBu, 20 to 20 kHz, 20 kHz BW
S/N	88 dB	Re +4 dBu, 20 kHz BW, unity gain
Aux Output:	Stereo Unbalanced	RCA jacks
Maximum Output	+20 dBu	
Output Impedance	300 Ω	1 kHz
Gain	Off to 0 dB	
FlexFX Send:	Stereo Unbalanced	1/4" TRS jack
Output Impedance	300 Ω	1 kHz
Gain	Off to +6 dB	
Headphones:	Stereo	3.5mm and ¼" TRS jacks
Power output	150 mW	150 Ω load
1-2-3 Auto-Gain	Automatic gain for channel 1-3 inputs	max gain adjust range ±12 dB
Target	0 dBu (775 mV)	no gain change
Threshold		arts, Gain holds indefinitely below threshold
Ratio	3:1	Input change : Output change
Gain Increase	5.33 dB/second	see graph in Manual, page 2
Gain Decrease	32 dB/second	see graph in Manual, page 2
Power Supply Requirement	100-240 VAC, ±10%	50/60 Hz, 20 watts
Ambient Temperature	50° C (122° F) maximum	E102164
Agency Listing Safety: UL	UL6500	E193164
cUL (Canada)	CAN/CSAE60065-00	
CE	LVD 73/23/EEC EN60065	
EMI: CE EMC	Directive 89/336/EEC	
FCC Part 15J	Certified Class B Device	
Construction All Steel	12 2"11 10"W/	(22.9 25.4)
Front Panel Size	13.3"H x 10"W	(33.8 cm x 25.4 cm)
Coffin Depth	3" (see detail)	(7.7 cm)
Weight:	9 lb	(4.1 kg)
Shipping: Size:	7.75"H x 12.75"W x 19.25"D	(19.7 cm x 32.5 cm x 49 cm)
Weight:	12 lb	(5.5 kg)



Fader Response

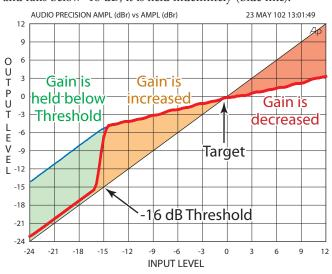
These curves represent the upper and lower limits for gain response vs fader position. Contour controls allow smooth and continuous adjustment between a slow fade and a fast cut.



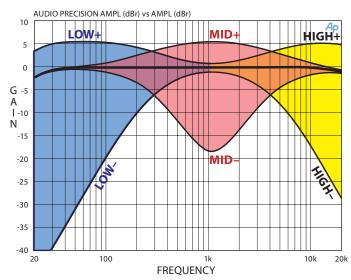


Auto-Gain Response

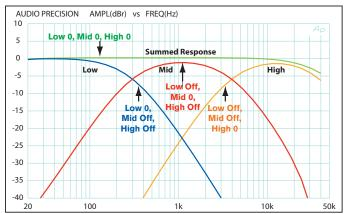
Auto-Gain looks at the input signal level (black line) and compares it to the ideal or "Target" level (0 dB). With Auto-Gain on, the gain is increased when it's above -16 dB, and decreased when it goes over the 0 dB Target (red line). Once Auto-Gain is active and falls below -16 dB, it is held indefinitely (blue line).



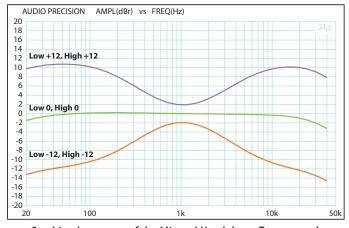
EQ Response



Interactivity of the *Accelerated-Slope*™ EQ controls



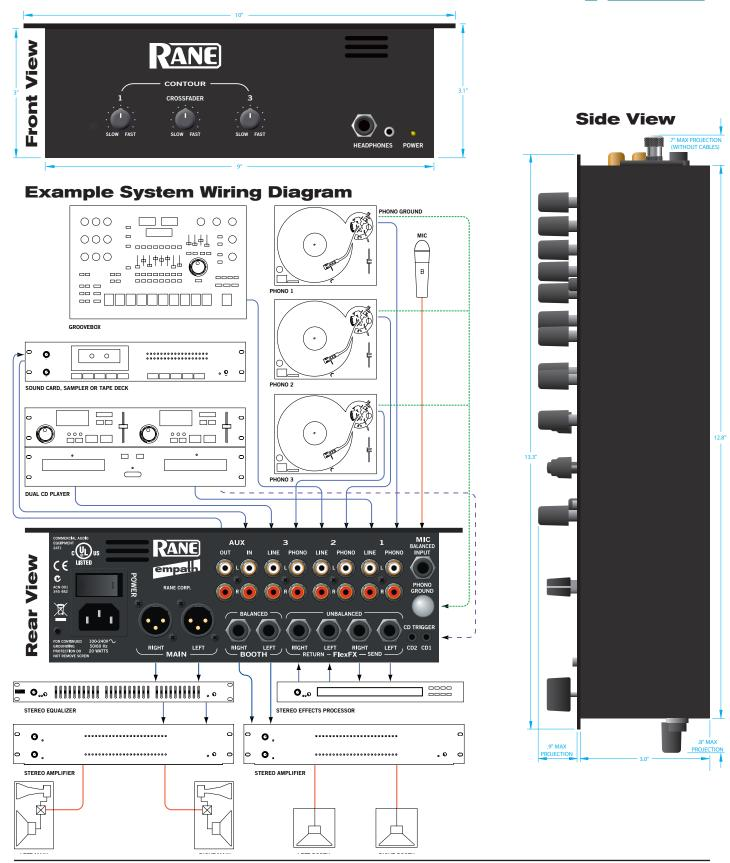
Three Program EQ filter bands and the flat summed response



Combined response of the Mic and Headphone Tone controls

MIXERS





©Rane Corporation 10802 47th Ave. W., Mukilteo WA 98275-5000 TEL 425-355-6000 FAX 425-347-7757 WEB www.rane.com